Pre Primary Google Meet Instructions

For Students

Using Google Meet

To use Meet you need to:

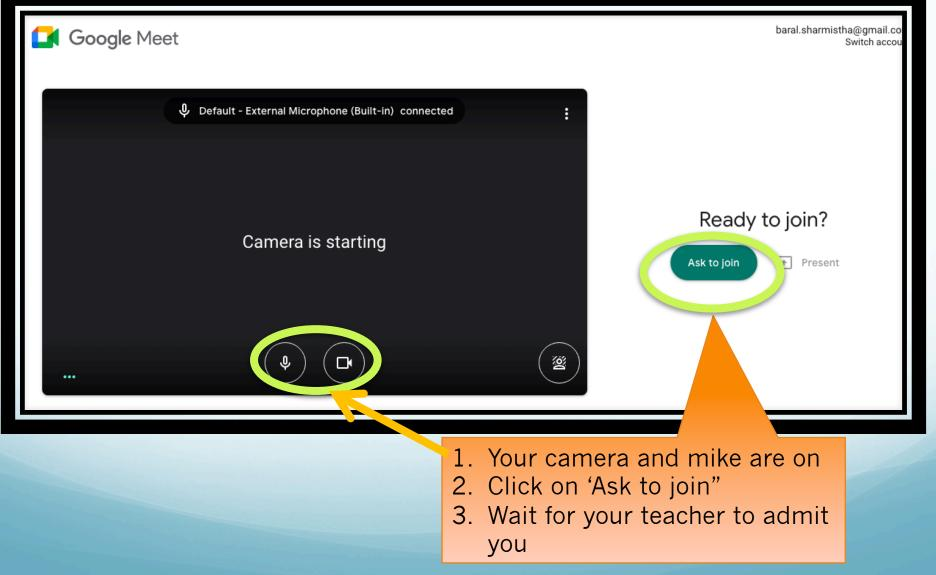
1. Have one Gmail account (we suggest creating a <u>Gmail account in the</u> <u>student's name</u> to be used for communicating with class teachers)

- **2.You must sign in before a class**
- **3.**Google Meet can be opened only from <u>Google Chrome</u> browser on a computer
 - Install Google Meet if you use mobile

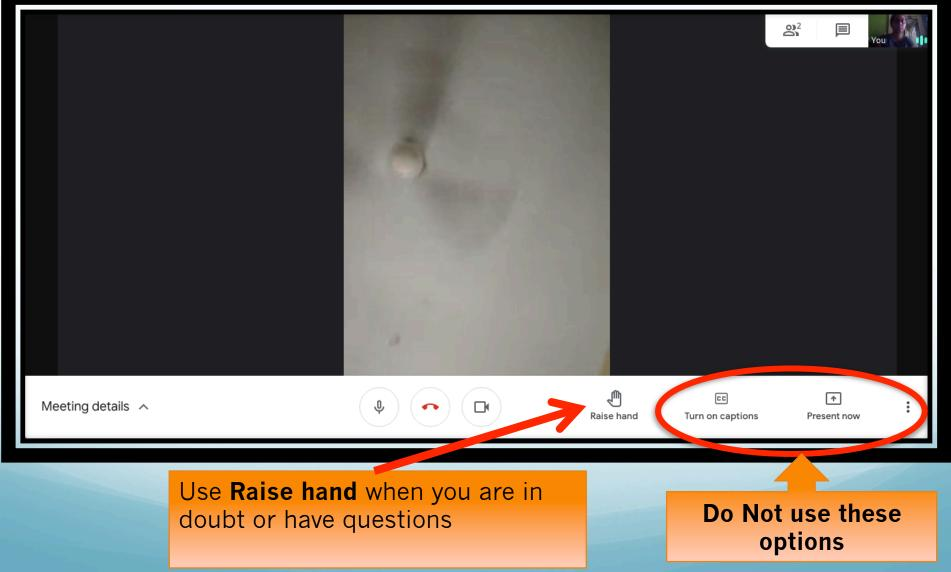
Joining from Computer: Step 1

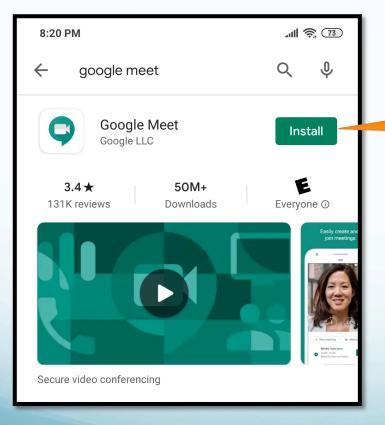
edmodo 🔮 Home 🏰 Classes	s 🚀 Discover 🖬 Library 🌳 Messages	Searc
Members		
SMALL GROUPS (2) + ···		
Computer234	Start a discussion, share class materials, etc	
1. Open Edmodo 2. Click on the		Filter posts by 🔻
link to join meeting	Teacher · Sri Sri Academy a minute ago · 🏰	
	https://meet.google.com/niu-kfhc-dyf	
	Like 🕤 Comment	A Share

Joining from Computer: Step 2



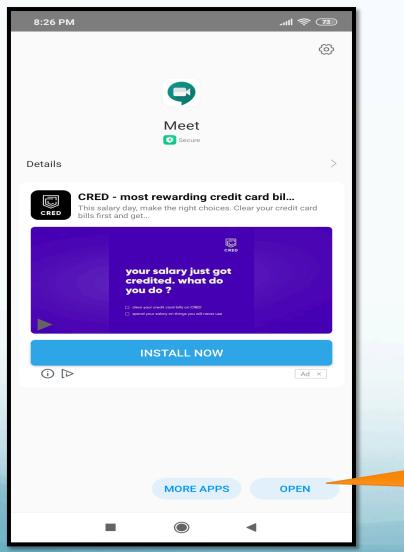
Joining from Computer: Step 3






Install Google Meet from App Store

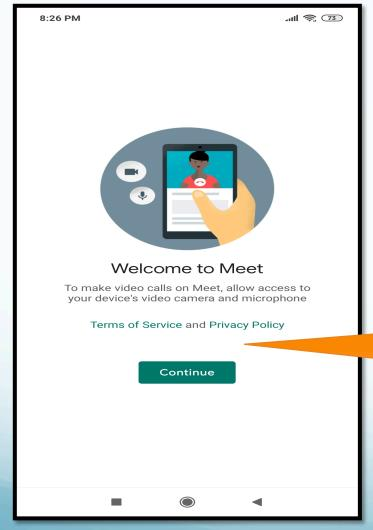
Click on Open





 \bigcirc

Select your Gmail id from the list or add account



1. Click on Continue.

2. Allow Meet to record audio and video.

You are all set to Meet!!

Joining from Mobile: Step 1

4:06 PM	📚 📰 4G 🖓	⇒ ::::::::::::::::::::::::::::::::::::	
()	Q Search Edmodo		
Share a	resource, photo, or article	0	
### # ### ;	#	### ###	
Personalize your Edmodo experience.			
Find education content, topic-based discussions and connect with teachers that match your interests.			
	Add Interests		
(P)	Anamica Singh posted to Computer Teacher at Sri Sri Academy 6 minutes ago 🟖		
https://meet.google.com/niu-kfhc-dyf			
	(8)		

1. Open Edmodo from your mobile

2. Click on the link to join

Joining from Mobile: Step 2

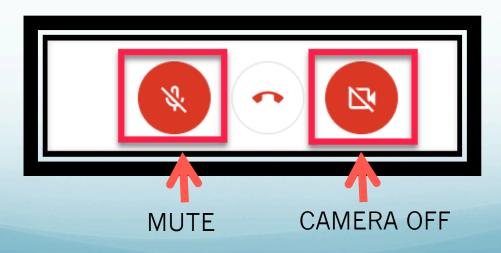




Know the Buttons



Click on Mike button to mute. To unmute click again on Mike button.



Some Dos and Don'ts

Dos

- Keep camera on all through the session.
- Stay on mute.
- Type your child's class section and full name in the comment box after joining.
- Leave questions if any in the comment box to be addressed after the presentation.

Don'ts

- Do not click on any buttons unless you have been asked to
- Do not present screen.